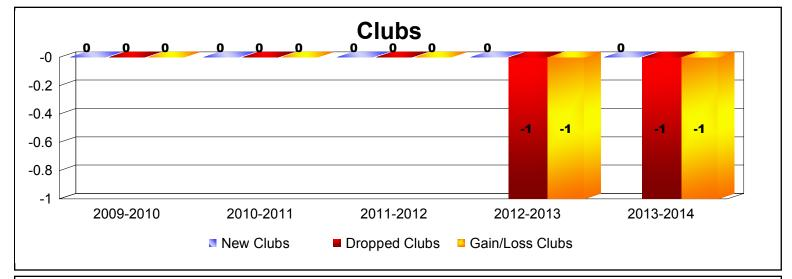
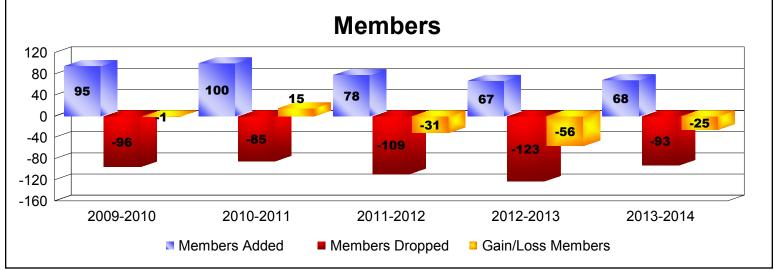
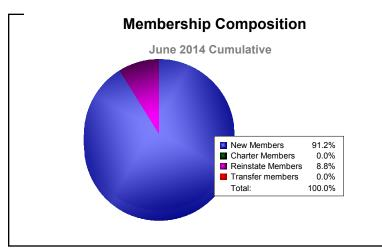
District 8 I

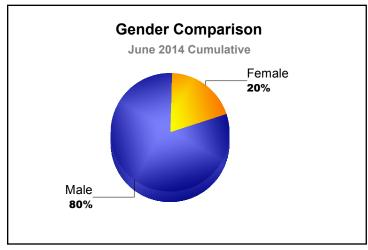
As of June 2014 Cumulative

Year	New Clubs	Dropped Clubs	Gain/ Loss Clubs	New Members	Charter Members	Reinstate Members	Transfer Members	Total Member Added	Total Members Dropped	Gain/ Loss Members
2009-2010	0	0	0	90	0	5	0	95	-96	-1
2010-2011	0	0	0	94	0	6	0	100	-85	15
2011-2012	0	0	0	69	0	7	2	78	-109	-31
2012-2013	0	-1	-1	66	0	1	0	67	-123	-56
2013-2014	0	-1	-1	62	0	6	0	68	-93	-25
Average	0	0	0	76	0	5	0	82	-101	-20









MBR0065 Page 1 of 1 9/2/2014 12:32:00PM